2016

2

1

1







PHAETON

## <sup>2016</sup> Our bestseller.

Consistently Tiffin's bestselling model, the Phaeton ranks among the top-selling Class A motorhomes in the industry. Few coaches deliver greater value for luxury, practicality, customization, and power. With a wide selection of floor plans to fit your lifestyle and luxury enhancements as standard features, the 2016 Phaeton was built to perform and priced to compete. It's our bestseller for a reason.

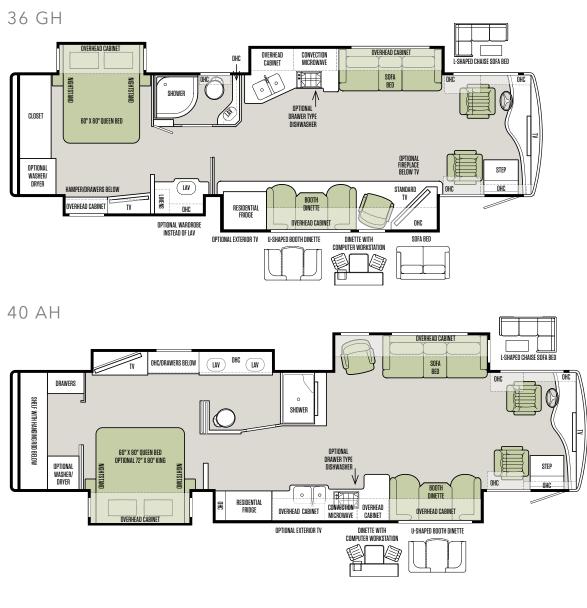
MEET THE MOST POPULAR COACH IN ITS CLASS.

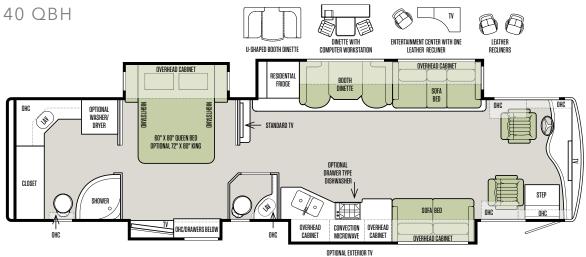




#### FLOOR PLANS

## Tiffin floor plans: Thoughtful in every detail and in every dimension.





#### FLOOR PLANS



The design of every Tiffin floor plan must meet four essential criteria: Maximum space. Optimal organization. Relaxation plus. Elegant atmosphere. MORE plans offer your family the most comfortable layout for life on the road.



Note: If optional furniture combinations are selected, window locations may vary from diagram shown.

### Now it's time to personalize your coach.



Start with our handcrafted hardwood cabinetry available in your choice of luxury finishes: Cordovan, English Chestnut or Mocha.

#### CABINETS



CORDOVAN



ENGLISH CHESTNUT



МОСНА

#### STANDARD FLOORING



TILE



Then, add texture with your choice of designer fabric suites: English Toffee, Moonbeam or Vintage. All fabrics are treated for stain resistance.

#### ENGLISH TOFFEE

LIVING AREA






PILLOWS

VALANCE





BACKSPLASH

SOFA & COCKPIT SEATS

COUNTERTOP

#### STANDARD LEATHER

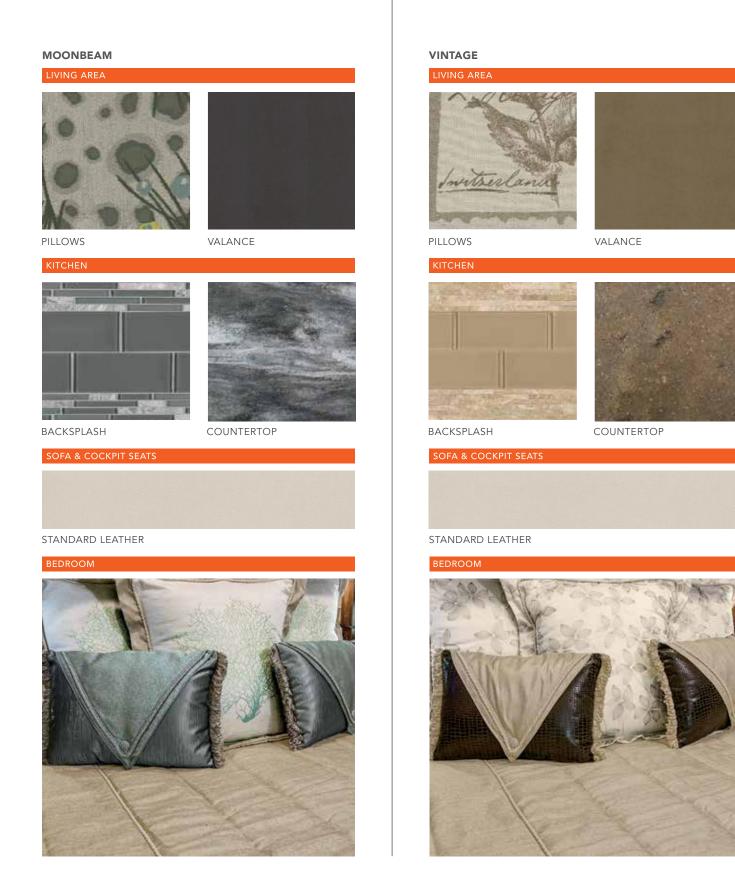




CARPET

#### INTERIOR DÉCOR

Make your experience on the road all your own. Express yourself by choosing the interior appointments such as cabinet finishes, flooring and fabric textures for every part of your motorhome. In the 2016 Phaeton, you'll be able to go in style no matter where you go.



#### **FULL-BODY PAINT SCHEMES**

#### PREMIUM PAINT SYSTEM

Our eight-step full-body paint system features premium grade paints sealed with four layers of superclear coat with ultraviolet protection. An additional layer of scratch-resistant plastic coating protects the front of the coach, stairwell, and entry door lock.



EMERALD SPRUCE

SUNLIT SAND





WHITE MAHOGANY



RUSTIC CANYON

NASA



tiffinmotorhomes.com

To learn more about our premium paint system or for a complete & up-to-date list of available options & specifications, as well as information on Tiffin's full line of motorhomes, visit **tiffinmotorhomes.com**.

tiffinmotorhomes.com

#### AUTOMOTIVE

#### Standard on All Models: • Raised Rail Chassis Frame • Compression Brake (42' & 44') • Fog Lights • Air Ride 4 Air Bags Up to 40', • Adjustable Accelerator & Brake Pedals • Daytime Running Lights 18" VIP Steering Wheel 6 Air Bags on 42' & 44' • Allison 3000 MH 6-speed Automatic Transmission • Aluminum Wheels • Air Brakes with Automatic Slack Adjusters & ABS • Cruise Control • 55° Wheel Cut • Exhaust Brake (36' & 40') • Emergency Start Switch

#### CHASSIS OPTIONS

	36 GH	40 AH	40 QBH	40 QKH	42 LH	44 OH
Freightliner Cummins ISL 380 HP/1050 lb Torque	S	S	S	S	NA	NA
Freightliner Cummins ISL 450 HP/1250 lb Torque	NA	NA	NA	NA	S	S
PowerGlide® ISL 450 HP/1250 lb Torque with						
Independent Front Suspension	NA	NA	NA	NA	NA	0
GVWR	35,320 lb	35,320 lb	35,320 lb	35,320 lb	44,320 lb	47,600 lb
GAWR - Front	14,320 lb	15,600 lb				
GAWR - Rear	21,000 lb	21,000 lb	21,000 lb	21,000 lb	20,000 lb	22,000 lb
GAWR - Tag Axle	NA	NA	NA	NA	10,000 lb	10,000 lb
GCWR	45,320 lb	45,320 lb	45,320 lb	45,320 lb	54,320 lb	57,600 lb
Alternator Amps	160	160	160	160	160	210
Trailer Hitch Capacity	10,000 lb					
Fuel Tank (Gallons) - Dual Fuel Fill	100	100	100	100	100	100
DEF Tank* (Gallons)	13	13	13	13	13	15

\*Diesel Exhaust Fluid (DEF) is the active component used in Selective Catalytic Reduction (SCR) engines to reduce nitrogen oxide emissions by 90% to meet EPA standards.

#### WEIGHTS & MEASURES

Overall:

	36 GH	40 AH	40 QBH	40 QKH	42 LH	44 OH
Overall Length (Approximate*)	38' 2"	41' 4"	41' 4"	41' 4"	43' 10"	45'
Overall Height with Roof Air (Maximum)	12'7"	12' 7"	12' 7"	12'7"	12' 7"	13' 2"
Interior Height	84"	84"	84"	84"	84"	83"
Overall Width	101"	101"	101"	101 "	101"	101"
Interior Width	96"	96"	96"	96"	96"	96"
Fresh Water (Gallons)	90	90	90	90	90	100
Black Water (Gallons)	50	50	50	50	50	55
Grey Water (Gallons)	66	66	66	66	66	100
LPG Tank (Gallons; can only be filled to 80% capacity)	35.7	35.7	35.7	35.7	35.7	28.6
Basement Storage (Cubic Feet – Approximate)	111	157	157	157	152	253
Wheel Base	228"	266"	266"	266"	272"	310"
Tire Size	275/80R22.5	275/80R22.5	275/80R22.5	275/80R22.5	275/80R22.5	295/80R22.5
Minimum Garage Height	13'	13'	13'	13'	13'	14'

\*The approximated coach lengths do not include side-view mirrors and rear ladders.

#### **GENERAL EXTERIOR**

Standard on All Models:								
Standard on An Models:	<ul> <li>Hydraulic Automatic Leveling Jacks</li> </ul>	<ul> <li>Flush</li> </ul>	Mounted & Painte	<ul> <li>Water Filter</li> </ul>				
	<ul> <li>Large Tinted One-piece Windshield</li> </ul>	<ul> <li>Exterior</li> </ul>	ior Patio LED Light	<ul> <li>Custom Mud Flag</li> </ul>	C			
	<ul> <li>Heated Power Mirrors with Integrated Cameras</li> </ul>	<ul> <li>Autor</li> </ul>	matic Door Awning	<ul> <li>Undercoating</li> </ul>				
	<ul> <li>Single Motor Intermittent Wiper</li> </ul>	• Meta	l Wrapped Automa	<ul> <li>Dual Fuel Fills</li> </ul>				
	<ul> <li>Lockable Swing-out Storage Doors with Gas Shocks</li> </ul>	<ul> <li>Motio</li> </ul>	on Sensor Lighting		<ul> <li>110 V Exterior Receptacle</li> </ul>			
	<ul> <li>Window Awning Package (2 Windows)</li> </ul>	• 10.0	kw Onan® Manual	Slide-out Generator		<ul> <li>Digital TV Antenr</li> </ul>	na	
	<ul> <li>Full-body Paint with Protective Film on Front Cap</li> </ul>	• Roof	Ladder		<ul> <li>Back-up Camera</li> </ul>			
	<ul> <li>Foil Wrap Insulation Barrier</li> </ul>	<ul> <li>Electr</li> </ul>	<ul> <li>Cable Ready TV I</li> </ul>	ble Ready TV Hook-up				
	<ul> <li>Remote Locking System for Entry Door</li> </ul>	<ul> <li>Electr</li> </ul>	ric Power Cord Ree	<ul> <li>Gravity Water Fill</li> </ul>				
	<ul> <li>Heated Water &amp; Holding Tank Compartments</li> </ul>	<ul> <li>Fiberglass Front &amp; Rear Caps</li> </ul>				• 2000 Watt Inverter with 100 Amp		
	<ul> <li>Chrome Handles on Compartment Doors</li> </ul>	<ul> <li>Dock</li> </ul>	ing Lights		Converter & Transfer Switching			
	<ul> <li>Deadbolt Front Entrance Door</li> </ul>	<ul><li>Six 6 V Auxiliary Batteries</li><li>Black Tank Flush System</li></ul>						
	Double Electric Step							
Available Options:		36 GH	40 AH	40 QBH	40 QKH	42 LH	44 OH	
	One Storage Compartment Slide-out Tray	0	0	0	0	0	0	
	Two Storage Compartment Slide-out Trays	NA	0	0	0	0	0	
	Air Horns	0	0	0	0	0	0	
	In-motion Satellite Dish	0	0	0	0	0	0	
	Pre-wired for Winegard Trav'ler Satellite	0	0	0	0	0	0	
	Exterior TV	0	0	0	0	NA	NA	
	Two Low Profile Roof ACs with Heat Pumps	S	NA	NA	NA	NA	NA	
	Three Low Profile Roof ACs	NA	S	S	S	S	S	
	Aqua-Hot™ & All Electric Unit	0	0	0	0	0	0	

(7) tiffinmotorhomes.com

#### **GENERAL INTERIOR**

	<ul> <li>High Gloss Raised Panel Hardwood Cabinet Doors</li> <li>Two Ducted Furnaces</li> </ul>		er Sound System eceiver (Requires		<ul><li>Wardrobe with Automatic Light</li><li>12 V Disconnect Switch</li></ul>				
	LED Lighting	Solar & Privacy Shades     Extraordinaire™ AC System							
Available Options:		36 GH	40 AH	40 QBH	40 QKH	42 LH	44 OH		
	Cordovan Solid Cabinet Doors & Drawer Fronts	0	0	0	0	0	0		
	English Chestnut Solid Cabinet Doors & Drawer Fronts	0	0	0	0	0	0		
	Mocha Solid Cabinet Doors & Drawer Fronts	0	0	0	0	0	0		
	All Electric Coach	0	0	0	0	0	0		
	Stacked Washer/Dryer	0	0	0	0	0	0		
	Central Vacuum Cleaner	0	0	0	0	0	0		
	Heated Tile Floor	0	0	0	0	0	0		
СОСКРІТ									
Standard on All Models:	Power Ultra Leather Driver & Passenger Seats	• Computer S	ide-out Tray with	Lock-out	• Du	ial Dash Fans			
	with Passenger Footrest	Rails on Pass	enger Side		• Tw	o Drawers in Da	sh		
	<ul> <li>Contemporary Wraparound Dash</li> </ul>	<ul> <li>Power Solar</li> </ul>	& Privacy Windsh	nield Shade	• Sa	<ul> <li>Satellite-ready Radio Includes Receiver Antenna (Requires Subscription)</li> </ul>			
	<ul> <li>Courtesy Drawer in Step Well</li> </ul>	<ul> <li>Driver/Passe</li> </ul>	nger Side Windo	w					
	<ul> <li>Courtesy Light in Step Well</li> </ul>	Solar & Priva	, ,		• Int	egrated Seatbel	t Brackets		
	<ul> <li>Front Overhead TV</li> </ul>	<ul> <li>Color Rear \</li> </ul>	ision Monitor Sys	stem with	• Fir	e Extinguisher			
	<ul> <li>Single CD Player &amp; AM/FM Stereo</li> </ul>	Side-view Cameras Activated by Turn Signals   • Dual 12 V Dash Receptacle					ceptacle		
	USB Dash Receptacle								
Available Options:		36 GH	40 AH	40 QBH	40 QKH	42 LH	44 OH		

#### LIVING AREA / DINETTE

Standard on All Models: • Ultra Leather Booth Dinette/Sleeper

#### Available Options:

	36 GH	40 AH	40 QBH	40 QKH	42 LH	44 OH
Dinette with Computer Workstation	0	0	0	0	0	0
Ultra Leather U-shaped Booth Dinette	0	0	0	0	0	0
Ultra Leather DE Sofa/Sleeper on Passenger Side	0	NA	S	S	S	S
Ultra Leather Hide-A-Bed Sofa/Sleeper						
on Passenger Side*	NA	NA	0	0	NA	NA
Entertainment Center with One Leather						
Recliner on Passenger Side	S	NA	NA	NA	0	0
Ultra Leather DE Sofa/Sleeper on Driver Side	NA	NA	S	S	NA	NA
Ultra Leather Hide-A-Bed Sofa/Sleeper on Driver Side	S	S	0	0	S	S
Ultra Leather L-shaped Chaise Sofa with						
Hide-A-Bed on Driver Side*	0	0	NA	NA	0	0
Two Ultra Leather Recliners on Driver Side**	NA	NA	0	0	NA	NA
Entertainment Center with One Leather Recliner						
on Driver Side***	NA	NA	0	0	NA	NA
Fireplace Below TV	0	NA	NA	0	0	0

\*Air Coil Option not available on both Passenger & Driver Side. For 36 GH Air Coil Option on Passenger Side only available with Front Overhead TV.

\*\*For 36 GH Leather Lift Recliners only available with Front Overhead TV.

\*\*\*When Optional Entertainment Certer is chosen, Pantry replaces Midsection TV. Fireplace below Living Room TV is also Optional only with this configuration.

#### 2016 PHAETON SPECIFICATIONS

D)	tiffinmotorhomes.com
----	----------------------

Standard on All Models:	Solid Surface Countertop with Stainless Steel Sink	<ul> <li>Sink Cover S</li> </ul>	Storage Racks Und	derneath Sink	<ul> <li>Galley Splash Guards</li> </ul>			
	<ul> <li>Solid Surface Sink Covers</li> </ul>	<ul> <li>Single Lever</li> </ul>	Sink Faucet with	Sprayer	• Stai	nless Steel Resid	ential Refrigerator	
	<ul> <li>Expand-an-island</li> </ul>	<ul> <li>Stainless Ste</li> </ul>	el Microwave/Co	nvection Oven	• 3-bi	urner Stainless St	eel Cooktop	
	Folding Solid Surface Cooktop Cover	<ul> <li>Built-in Was</li> </ul>	te Can (Not Availa	able with Dishwasher)	• Buil	t-in Soap Dispen	ser	
Available Options:		36 GH	40 AH	40 QBH	40 QKH	42 LH	44 OH	
	Dishwasher (Deletes Built-in Waste Can)	0	0	0	0	0	0	
BEDROOM								
Standard on All Models:	Bed Comforter with Throw Pillows	• Pillow Top (	Queen Mattress		• Car	bon Monoxide D	Detector	
	<ul> <li>Pre-wired for DVD &amp; Satellite Receiver</li> </ul>	<ul> <li>Ceiling Fan</li> </ul>			Wood/Fabric Headboard			
	<ul> <li>DVD Player in Bedroom with Surround Sound</li> </ul>	• TV				<ul> <li>LPG Leak Detector</li> </ul>		
	Under Bed Storage	<ul> <li>Direct TV<sup>®</sup> F</li> </ul>	Receiver (Requires	s Subscription)	• Che	est of Drawers wi	th Laundry Hampe	
Available Options:		36 GH	40 AH	40 QBH	40 QKH	42 LH	44 OH	
	Bunk Beds with Bunk Ladder/Convertible Wardrobe	NA	NA	NA	S	NA	NA	
	DVD Monitors in Bunk Beds	NA	NA	NA	0	NA	NA	
	King Bed Mattress (72" x 80")	NA	0	0	0	0	0	
	Air Comfort Mattress - Queen (60" x 80")	0	0	0	0	0	0	
	Air Comfort Mattress - King (72" x 80")	NA	0	0	0	0	0	
	Memory Foam Queen Mattress (60" x 80")	0	0	0	0	0	0	
	Memory Foam King Mattress (72" x 80")	NA	0	0	0	0	0	
BATH								
Standard on All Models:	Medicine Cabinet with Vanity Lights	Solid Wood	Custom Privacy [	Door	• 3-speed Fantastic® Fan			
	<ul> <li>Skylight in Shower &amp; LED Light</li> </ul>	• 10-Gallon DSI Gas/Electric Water Heater						
	Solid Surface Vanity Top & Bowl	• Hand-held S	Shower Head with	n On/Off Switch				
Available Options:		36 GH	40 AH	40 QBH	40 QKH	42 LH	44 OH	
	Tub (in Place of Shower)	NA	NA	NA	0	NA	NA	

#### WARRANTY

### The Tiffin Five-Star Warranty. The best in the business, bar none.

At Tiffin Motorhomes, we build for quality first and foremost, limiting our production to just 12 coaches a day to ensure meticulous craftsmanship. It may not be the most business-savvy way to run a company but it is the best way. By investing the time and effort to do things right, we want you, as a Tiffin owner, to have the utmost confidence in your coach, as well as a peace of mind you won't find with other manufacturers. You see, not only do we stand proudly behind our product, we stand behind you as well.

YEAR CONSTRUCTION WARRANTY

The structural integrity of the welded frame of entire coach is warranted for 10 years.

YEAR

#### DELAMINATION WARRANTY

We guarantee against all exterior fiberglass delamination or wall separation for 5 years. YEAR Comprehensive Warranty

Your coach is warranted against defects in materials and workmanship for 12 months, or 12,000 miles of use. YEAR COACH ROADSIDE SERVICES

Available through Coach-Net, the country's largest RV emergency road service, this program provides 24/7 access to responsive roadside and technical assistance.

## \*\*\*\* TIFFIN FIVE 5 STAR FIVE 5 STAR

### \* Ongoing Owner <sub>\</sub> Support

No other motorhome company can compare with Tiffin's exceptional customer service. Email us at

service@tiffinmotorhomes.com or call: 256/356.8661.

# A family business built around yours.

Tiffin Motorhomes is proud to be one of the few familyowned manufacturers in the industry, and it makes a significant difference in how our company operates versus our competitors. For starters, with the Tiffin name on every coach, building a superior motorhome isn't just our occupation. It's a matter of personal pride, a pursuit we have committed our lives to perfecting.

**LEFT TO RIGHT:** TIM TIFFIN, VAN TIFFIN, BOB TIFFIN, AND LEX TIFFIN

#### GO TO TIFFINMOTORHOMES.COM

Visit us on the web for more information on the 2016 Phaeton and all 2016 Tiffin Motorhomes, along with the latest product and specification updates. Plus, watch videos and see other exclusive web content. You can also follow us on Facebook and Twitter. FOR PARTS & SERVICE CALL 256/356.8661