







## ALLEGRO

# THE ULTIMATE Search Engine.

You've got places to go and sights to see. Bottom line: you're going to be spending quality time in your Allegro. That's why we loaded it with comforts to ensure you enjoy every mile. The Allegro has an impressive report card, surpassing industry average in design, reliability, quality, warranty, and parts support. Not to mention it's our most affordable model. This year, we've added more floor plans and redesigned the exterior to give the coach a sleek modern look. Now in its 44th year of production, the 2017 Allegro is definitely our best one yet.

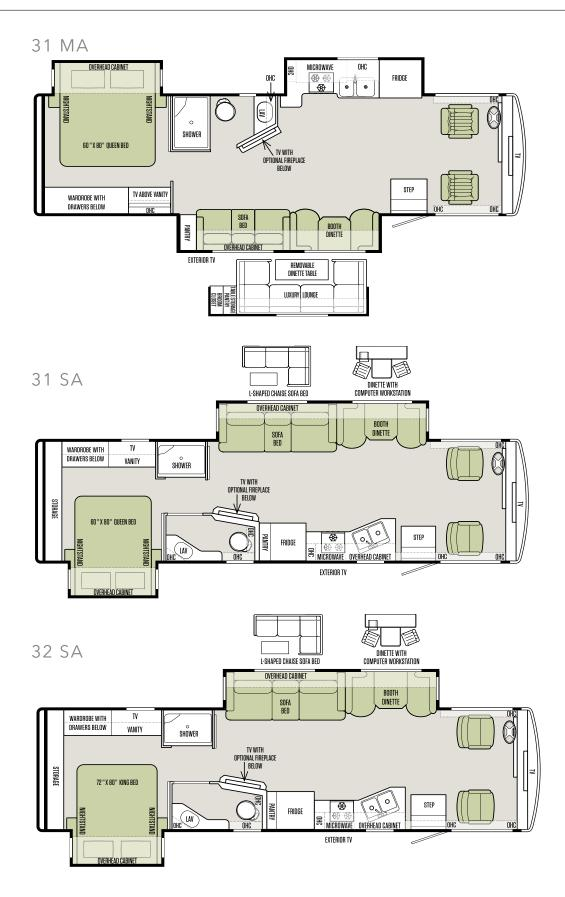




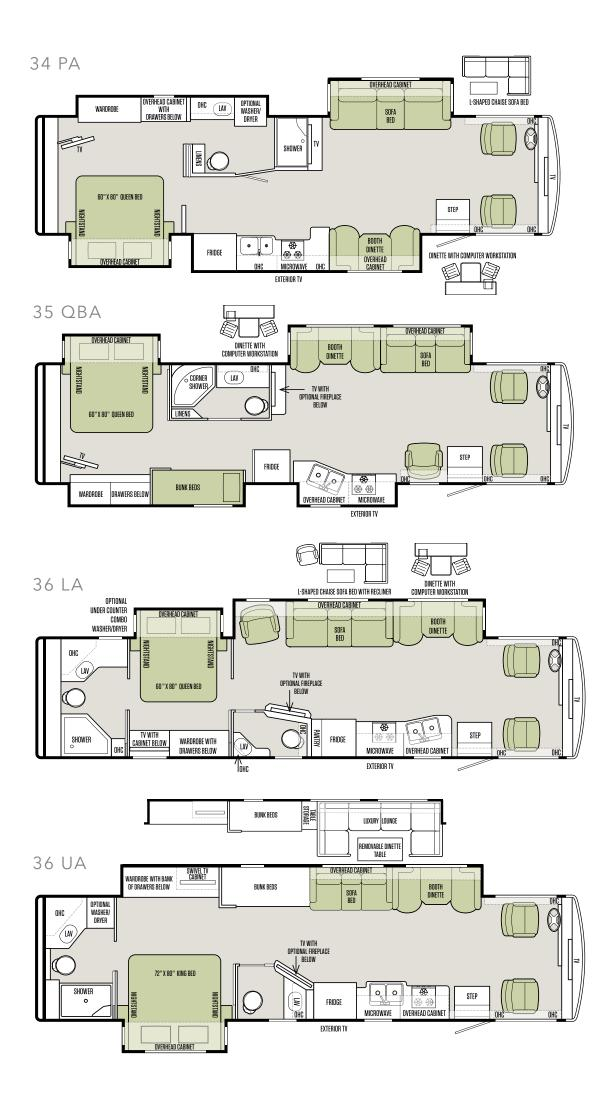
# FLOOR PLANS



The design of every Tiffin floor plan must meet four essential criteria: Maximum space. Optimal organization. Relaxation plus. Elegant atmosphere. MORE plans offer your family the most comfortable layout for life on the road.



Note: If optional furniture combinations are selected, window locations may vary from diagram shown.



# INTERIOR DÉCOR

# Now it's time to personalize your coach.



Start with our handcrafted hardwood cabinetry available in your choice of luxury finishes: Cordovan, English Chestnut or Mocha.

#### CABINETS



CORDOVAN



ENGLISH CHESTNUT



МОСНА

#### STANDARD FLOORING



TILE



Then, add texture with your choice of designer fabric suites: Cocoa, Raw Silk or Truffle. All fabrics are treated for stain resistance.

#### COCOA





PILLOWS





BACKSPLASH

STANDARD



STANDARD LEATHER

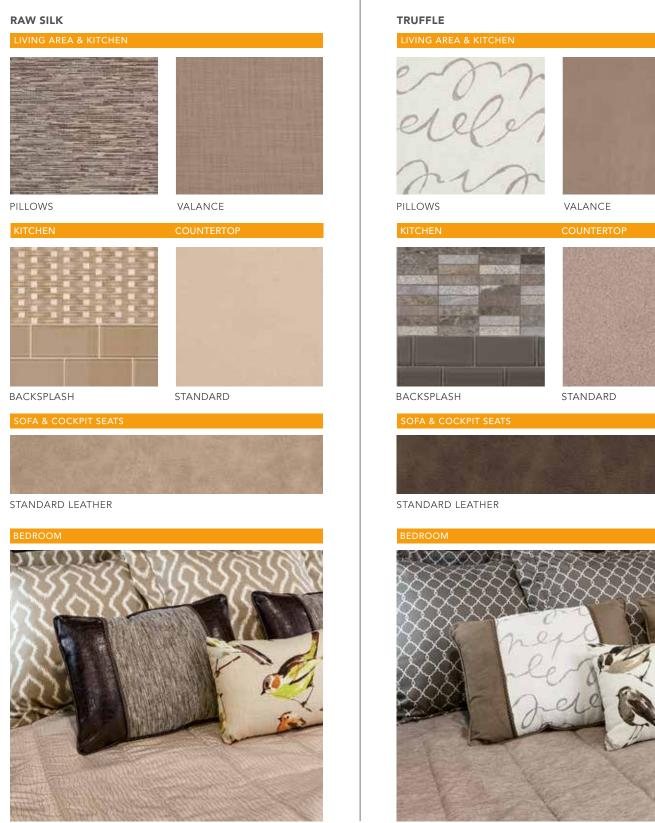
#### BEDROOM



CARPET

# INTERIOR DÉCOR

Make your experience on the road all your own. Express yourself by choosing the interior appointments such as cabinet finishes, flooring and fabric textures for every part of your motorhome. In the 2017 Allegro, you'll be able to go in style no matter where you go.







## FULL-BODY PAINT SCHEMES

### PREMIUM PAINT SYSTEM

Our eight-step full-body paint system features premium grade paints sealed with four layers of superclear coat with ultraviolet protection. An additional layer of scratch-resistant plastic coating protects the front of the coach, stairwell, and entry door lock.



MAROON CORAL



SILVER SAND



OCEANSIDE



SUNLIT SAND



ROCKY MOUNTAIN BROWN



WHITE MAHOGANY

tiffinmotorhomes.com

To learn more about our premium paint system or for a complete & up-to-date list of available options & specifications, as well as information on Tiffin's full line of motorhomes, visit **tiffinmotorhomes.com**.

# 2017 ALLEGRO SPECIFICATIONS

#### AUTOMOTIVE

Standard on All Models: • TorqShift® 6-speed Automatic Overdrive with Tow/Haul Mode

• Cruise Control

• Emergency Start Switch

#### **CHASSIS OPTIONS**

Ford Chassis:

|   | 31 MA     | 31 SA     | 32 SA     | 34 PA     | 35 QBA    | 36 LA     | 36 UA     |
|---|-----------|-----------|-----------|-----------|-----------|-----------|-----------|
| Engine 6.8-liter V10 320 HP @ 4,250 RPM   | S         | S         | S         | S         | S         | S         | S         |
| Torque (lb - Ft. Max Net) 460 @ 3,000 RPM | S         | S         | S         | S         | S         | S         | S         |
| GAWR - Front                              | 8,000 lb  | 8,000 lb  | 9,000 lb  |
| GAWR - Rear                               | 15,000 lb | 15,000 lb | 15,500 lb | 17,500 lb | 15,500 lb | 15,500 lb | 17,500 lb |
| GVWR                                      | 22,000 lb | 22,000 lb | 24,000 lb | 26,000 lb | 24,000 lb | 24,000 lb | 26,000 lb |
| GCWR                                      | 26,000 lb | 26,000 lb | 30,000 lb |
| Fuel Tank (Gallons)                       | 80        | 80        | 80        | 80        | 80        | 80        | 80        |
| Alternator Amps                           | 175       | 175       | 175       | 175       | 175       | 175       | 175       |
| Trailer Hitch Capacity                    | 5,000 lb  |
| SumoSprings                               | 0         | 0         | 0         | 0         | 0         | 0         | 0         |
|   |           |           |           |           |           |           |           |

#### WEIGHTS & MEASURES

Overall:

|   | 31 MA            | 31 SA            | 32 SA            | 34 PA            | 35 QBA           | 36 LA            | 36 UA          |
|---|------------------|------------------|------------------|------------------|------------------|------------------|----------------|
| Overall Length (Approximate*)               | 33'              | 33' 2"           | 34' 3"           | 36' 1"           | 36' 5"           | 37' 6"           | 38'            |
| Overall Height with Roof Air (Maximum)      | 12' 10"          | 12' 10"          | 12' 10"          | 12' 10"          | 12' 10"          | 12' 10"          | 12' 10"        |
| Interior Height                             | 7'               | 7'               | 7'               | 7'               | 7'               | 7'               | 7′             |
| Overall Width                               | 101 "            | 101"             | 101"             | 101"             | 101"             | 101 "            | 101"           |
| Interior Width                              | 96"              | 96"              | 96"              | 96"              | 96"              | 96"              | 96"            |
| Fresh Water (Gallons)                       | 70               | 70               | 70               | 70               | 70               | 70               | 70             |
| Black Water (Gallons)                       | 50               | 50               | 50               | 50               | 50               | 50               | 50             |
| Grey Water (Gallons)                        | 66               | 66               | 66               | 66               | 66               | 66               | 66             |
| LPG Tank (Gallons; can                      |                  |                  |                  |                  |                  |                  |                |
| only be filled to 80% capacity)             | 24               | 24               | 24               | 24               | 24               | 24               | 24             |
| Basement Storage (Cubic Feet – Approximate) | 116              | 140              | 140              | 203              | 183              | 203              | 203            |
| Wheel Base                                  | 228"             | 228"             | 228"             | 252"             | 242"             | 252"             | 252"           |
| Tire Size                                   | 235/80R22.5-GXRV | 235/80R22.5-GXRV | 255/80R22.5-GXRV | 255/80R22.5-GXRV | 255/80R22.5-GXRV | 255/80R22.5-GXRV | 255/80R22.5-GX |
| Minimum Garage Height                       | 13'              | 13'              | 13'              | 13'              | 13'              | 13'              | 13'            |
|   |                  |                  |                  |                  |                  |                  |                |

\*The approximated coach lengths do not include side-view mirrors and rear ladders.

#### соскріт

| Standard on All Models: | • Entry Step Well Light                               |                        | <ul> <li>Front Overhead</li> </ul>  | TV         |   | • Tilt Stee                               | Tilt Steering Wheel |       |  |  |
|-------------------------|---|------------------------|-------------------------------------|------------|---|---|---------------------|-------|--|--|
|                         | Power Leatherette Driver & Passenger Seats            |                        | <ul> <li>Lighted Instrum</li> </ul> | ent Panel  | • Dual Da   | <ul> <li>Dual Dash Fans</li> </ul>        |                     |       |  |  |
|                         | <ul> <li>12 V Disconnect Switch</li> </ul>            |                        | CD Player & AN                      | /FM Stereo | <ul> <li>Power Solar &amp; Privacy Windshield Shades</li> </ul> |   |                     |       |  |  |
|                         | <ul> <li>Back-up Camera with Color Monitor</li> </ul> |                        | • Two Cupholders                    |            | <ul> <li>Fire Ext</li> </ul>                                    | Fire Extinguisher                         |                     |       |  |  |
|                         | • USB Dash Receptacle                                 | • 12 V Dash Receptacle |                                     |            |   | Satellite Radio Prep (Requires Subscripti |                     |       |  |  |
| Available Options:      |   | 31 MA                  | 31 SA                               | 32 SA      | 34 PA   | 35 QBA                                    | 36 LA               | 36 UA |  |  |
|                         | Driver Power Window                                   | 0                      | 0                                   | 0          | 0   | 0   | 0                   | 0     |  |  |
|                         | In-dash Navigation System                             | 0                      | 0                                   | 0          | 0   | 0   | 0                   | 0     |  |  |
|                         | Power Passenger Seat Footrest                         | 0                      | 0                                   | 0          | 0   | 0   | 0                   | 0     |  |  |
|                         | Overhead Front Bunk                                   | 0                      | 0                                   | 0          | 0   | 0   | 0                   | 0     |  |  |

# 2017 ALLEGRO SPECIFICATIONS



#### **GENERAL EXTERIOR**

| Standard on All Models: | <ul> <li>Fiberglass Front &amp; Rear Caps</li> </ul>                                | Two 6 V Auxiliary Batteries   | Chrome Mirror Heads with Integrate                    |  |  |
|-------------------------|---|---|---|--|--|
|                         | <ul> <li>Fiberglass Roof Cap</li> </ul>   | 110 V Exterior Receptacle   | Turn Signal Cameras                                   |  |  |
|                         | <ul> <li>Tinted One-piece Windshield</li> </ul>                                     | <ul> <li>110 V/12 V Converter (Integrated with Inverter)</li> </ul> | <ul> <li>Power Patio Awning with</li> </ul>           |  |  |
|                         | <ul> <li>5.5 kw Onan<sup>®</sup> Generator (Excluding 36 LA &amp; 36 UA)</li> </ul> | <ul> <li>Inverter - Operates TVs, Surround Sound</li> </ul>         | Aluminum Weather Shield                               |  |  |
|                         | <ul> <li>Two High Profile Roof ACs</li> </ul>                                       | & Optional Residential Refrigerator                                 | <ul> <li>Water Heater Bypass System</li> </ul>        |  |  |
|                         | (High Efficiency) - 13.5 k BTU  | Water Filtration System   | • 50 Amp Service                                      |  |  |
|                         | Double Electric Step  | <ul> <li>Low-point Water Drain Lines</li> </ul>                     | <ul> <li>Black Holding Tank Flush System</li> </ul>   |  |  |
|                         | <ul> <li>1/4" Thick Single Pane Windows</li> </ul>                                  | <ul> <li>Lighted Plumbing Compartment</li> </ul>                    | <ul> <li>Gravity Water Fill</li> </ul>                |  |  |
|                         | <ul> <li>Horizontal Mounted Wipers</li> </ul>                                       | Lighted Basement Storage  | Roof Ladder   |  |  |
|                         | Heated Power Mirrors  | <ul> <li>Convenient Compartment Doors with Gas Shocks</li> </ul>    | <ul> <li>External Tripod Satellite Hook-up</li> </ul> |  |  |
|                         | LED Patio & Door Light  | <ul> <li>Single Handle Lockable Storage Door Latches</li> </ul>     | Cable TV Ready Hook-up                                |  |  |
|                         | <ul> <li>Awning(s) Over Slide-outs</li> </ul>                                       | <ul> <li>Heated Water &amp; Holding Tank Compartment</li> </ul>     | <ul> <li>Roof Mount Digital TV Antenna</li> </ul>     |  |  |
|                         | <ul> <li>Hydraulic Automatic Leveling Jacks</li> </ul>                              | <ul> <li>Front Cap Protective Film</li> </ul>                       | Exterior Rinse Hose/Shower                            |  |  |
|                         | Full-body Paint   |   | Exterior TV   |  |  |
|                         |   |   |   |  |  |

#### Available Options:

|  | 31 MA | 31 SA | 32 SA | 34 PA | 35 QBA | 36 LA | 36 UA |
|--|-------|-------|-------|-------|--------|-------|-------|
| 7.0 kw Onan® Generator                               | 0     | 0     | 0     | 0     | 0      | S     | S     |
| In-Motion Satellite Dish*                            | 0     | 0     | 0     | 0     | 0      | 0     | 0     |
| One High Profile Roof AC with Heat Pump (15.0 k BTU) | 0     | 0     | 0     | 0     | 0      | 0     | 0     |
| Prep for Winegard Trav'ler**                         | 0     | 0     | 0     | 0     | 0      | 0     | 0     |
| Prep for Solar Panels                                | 0     | 0     | 0     | 0     | 0      | 0     | 0     |

\*High-definition programming is not available on a domed satellite antenna unless you subscribe to DISH Network®. \*\*In-Motion Satellite Dish and Prep for Winegard Trav<sup>1</sup>ler may not be available together on all models.

#### **GENERAL INTERIOR**

|                         |  | 0                                | 0               | 0            | 0     | 0                              | 0             | 0     | ĺ |
|-------------------------|--|----------------------------------|-----------------|--------------|-------|--------------------------------|---------------|-------|---|
| Available Options:      |  | 31 MA                            | 31 SA           | 32 SA        | 34 PA | 35 QBA                         | 36 LA         | 36 UA |   |
|                         | LED Lighting   | <ul> <li>6-gallon DS</li> </ul>  | Gas/Electric    | Water Heater |       |                                |               |       |   |
|                         | <ul> <li>Vinyl Tile Flooring (Excluding Slide-outs)</li> </ul> | <ul> <li>Home Thea</li> </ul>    | iter Surround S | Sound System |       | <ul> <li>Extraordin</li> </ul> | aire™ AC Syst | tem   |   |
|                         | <ul> <li>Soft Touch Vinyl Ceiling</li> </ul>                   | <ul> <li>Smoke Det</li> </ul>    | ector           |              |       | <ul> <li>USB Ports</li> </ul>  |               |       |   |
|                         | <ul> <li>Ball Bearing Drawer Slides</li> </ul>                 | <ul> <li>Tank Level I</li> </ul> | Monitor Syster  | m            |       | <ul> <li>Multiplex</li> </ul>  | Wiring        |       |   |
|                         | Deluxe Hardware  | <ul> <li>Roof Vent F</li> </ul>  | an              |              |       | <ul> <li>Ducted Fu</li> </ul>  | urnace System |       |   |
|                         | <ul> <li>Solid Wood Cabinet Fascias</li> </ul>                 | <ul> <li>Solar Shade</li> </ul>  | es & Blackout I | Night Shades |       | <ul> <li>LPG Leak</li> </ul>   | Detector      |       |   |
| Standard on All Models: | High Gloss Raised Panel Hardwood Cabinet Doors                 | • Treated Fab                    | prics           |              |       | • Carbon M                     | onoxide Deteo | ctor  |   |
|                         |  |                                  |                 |              |       |                                |               |       |   |

|  | 31 MA | 31 SA | 32 SA | 34 PA | 35 QBA | 36 LA | 36 UA |
|--|-------|-------|-------|-------|--------|-------|-------|
| Central Vacuum Cleaner                               | 0     | 0     | 0     | 0     | 0      | 0     | 0     |
| Cordovan Solid Cabinet Doors & Drawer Fronts         | 0     | 0     | 0     | 0     | 0      | 0     | 0     |
| English Chestnut Solid Cabinet Doors & Drawer Fronts | 0     | 0     | 0     | 0     | 0      | 0     | 0     |
| Mocha Solid Cabinet Doors & Drawer Fronts            | 0     | 0     | 0     | 0     | 0      | 0     | 0     |
| Combo Washer/Dryer Under Counter in Back Bath        |       |       |       |       |        |       |       |
| (Includes 10 Gallon Water Heater)                    | NA    | NA    | NA    | NA    | NA     | 0     | 0     |
| Stacked Washer/Dryer                                 | NA    | NA    | NA    | 0     | NA     | NA    | 0     |
| 2000 Watt Pure Sine Inverter                         |       |       |       |       |        |       |       |
| (Only Available with Residential Refrigerator)       | 0     | 0     | 0     | 0     | NA     | 0     | 0     |
|  |       |       |       |       |        |       |       |

#### LIVING AREA/DINETTE

Standard on All Models: • Leatherette Booth Dinette with Large Pullout Storage Drawers • Home Theater Surround Sound System (Includes DVD Player) • Midsection TV

Available Options:

| 31 MA |       |   |                         |                                 |                                       |  |
|-------|-------|---|-------------------------|---------------------------------|---------------------------------------|--|
| 31 MA | 31 SA | 32 SA   | 34 PA                   | 35 QBA                          | 36 LA                                 | 36 UA  |
| NA    | NA    | NA  | NA                      | S                               | S                                     | NA   |
| NA    | NA    | NA  | NA                      | S                               | NA                                    | S  |
| NA    | 0     | 0   | 0                       | NA                              | 0                                     | NA   |
| NA    | S     | S   | S                       | 0                               | S                                     | 0  |
| 0     | 0     | 0   | 0                       | 0                               | 0                                     | 0  |
| 0     | 0     | 0   | NA                      | 0                               | 0                                     | 0  |
| 0     | NA    | NA  | NA                      | NA                              | NA                                    | 0  |
|       | NA    | NA     NA       NA     O       NA     S       O     O       O     O | NANANANAOONASSOOOOOOOOO | NANANANANAOOONASSSOOOOOOOOOOONA | NANANANASNAOOONANASSSOOOOOOOOOOOOOOOO | NANANANASNANAOOONAONASSSOSOOOOOOOOOOOOOOOOOO |

## 2017 ALLEGRO SPECIFICATIONS

 $\mathcal{T}$  ) tiffinmotorhomes.com

#### **KITCHEN**

Standard on All Models: • Spray Rinser at Sink Faucet

- Under Counter Mount Double Bowl Stainless Steel Sink
- Solid Surface Galley Countertop
   Microwave with Exterior Venting
   3-burner Cooktop & Oven
- 2-door Refrigerator with
- Pantry (Excluding 34 PA & 36 UA)
- Solid Surface Cooktop Covers

| Available Options: |  | 31 MA | 31 SA | 32 SA | 34 PA | 35 QBA | 36 LA | 36 UA |
|--------------------|--|-------|-------|-------|-------|--------|-------|-------|
|                    | 3-burner Cooktop with Convection Microwave           | 0     | 0     | 0     | 0     | 0      | 0     | 0     |
|                    | Convection Microwave                                 | 0     | 0     | 0     | 0     | 0      | 0     | 0     |
|                    | 4-door Refrigerator                                  | NA    | 0     | 0     | NA    | NA     | 0     | 0     |
|                    | Residential Refrigerator & Icemaker                  | 0     | 0     | 0     | S     | NA     | 0     | 0     |
|                    | Icemaker in Freezer (2-door Refrigerator)            | 0     | 0     | 0     | NA    | 0      | 0     | 0     |
|                    | Solid Wood Refrigerator Panels (2-door Refrigerator) | 0     | 0     | 0     | NA    | 0      | 0     | 0     |
|                    | Upgraded Backsplash & Countertops                    | 0     | 0     | 0     | 0     | 0      | 0     | 0     |
|                    |  |       |       |       |       |        |       |       |

#### BEDROOM

| Standard on All Models: | Wardrobe with Automatic Light     Bed Comforter with Throw Pillows     TV |       | <ul> <li>Innerspring Queen Mattress (60" x 80")</li> <li>Solar &amp; Privacy Shades</li> </ul> |       |       |        |       | • Wall-to-wall PVC Composite<br>Tile Flooring (Excludes Slide-outs) |  |  |  |
|-------------------------|---|-------|--|-------|-------|--------|-------|---|--|--|--|
| Available Options:      |   | 31 MA | 31 SA  | 32 SA | 34 PA | 35 QBA | 36 LA | 36 UA   |  |  |  |
|                         | Ceiling Fan   | 0     | 0  | 0     | 0     | 0      | 0     | 0   |  |  |  |
|                         | Bunk Beds (30" x 72") with Bunk Ladder                                    | NA    | NA   | NA    | NA    | S      | NA    | NA  |  |  |  |
|                         | DVD Monitors in Bunk Beds   | NA    | NA   | NA    | NA    | 0      | NA    | NA  |  |  |  |
|                         | King Size Memory Foam Bed (72" x 80")                                     | 0     | NA   | S     | 0     | NA     | NA    | S   |  |  |  |

#### BATH

Standard on All Models: • Medicine Cabinet

Skylight in Shower & LED Light

Water Pump SwitchRoof Vent Fan

• Molded Fiberglass One-piece Shower

All options may not be available in every model. Because of progressive improvements, specifications, standard & optional equipment are subject to change without notice or obligation. For a complete & up-to-date list of available options & specifications, as well as information on Tiffin's full line of motorhomes, visit **tiffinmotorhomes.com**.

# The 2017 Allegro features these Tiffin innovations:



The design of every Tiffin floor plan must meet four essential criteria: Maximum space. Optimal organization. Relaxation plus. Elegant atmosphere.



This Tiffin coach will surpass a competitor's model of equivalent size in the quantity and quality of storage.



# The Tiffin Five-Star Warranty. The best in the business, bar none.

At Tiffin Motorhomes, we build for quality first and foremost, limiting our production to just 12 coaches a day to ensure meticulous craftsmanship. It may not be the most business-savvy way to run a company but it is the best way. By investing the time and effort to do things right, we want you, as a Tiffin owner, to have the utmost confidence in your coach, as well as a peace of mind you won't find with other manufacturers. You see, not only do we stand proudly behind our product, we stand behind you as well.





**LEFT TO RIGHT:** VAN TIFFIN, LEX TIFFIN, BOB TIFFIN, TRENT TIFFIN, AND TIM TIFFIN

#### GO TO TIFFINMOTORHOMES.COM

Visit us on the web for more information on the 2017 Allegro and all 2017 Tiffin Motorhomes, along with the latest product and specification updates.

FOR PARTS & SERVICE CALL 256/356.8661

- FACEBOOK.COM/TIFFINMOTORHOMES
- V TWITTER.COM/TIFFINMOTORHOME
- PINTEREST.COM/TIFFINMOTORHOME

# A FAMILY BUSINESS Built Around Yours.

The strong relationships we've built with you, our customers, are the heart and soul of our company. Now, with social media, we can connect more than ever before. We invite you to follow us on Facebook, Twitter, Instagram, and Pinterest.