# CLASS-A ZEPHYR

TIFFIN



# WHAT'S NEW

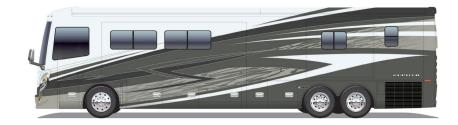
<ul> <li>45 FZ Floorplan</li> <li>2 New Floor Tiles (Gemstone and Gunmetal)</li> <li>Generation 11 Paint Schemes</li> <li>Two 50th Anniversary Exterior Paint Color Packages</li> <li>50th Anniversary Decal</li> <li>Tile in Slide-outs Standard</li> <li>Updated Elevated Floor Design</li> </ul>	<ul> <li>Updated Security System</li> <li>Updated Furniture Styling</li> <li>Updated Dinette Computer Workstation Option</li> <li>New 14.5' Lippert<sup>™</sup> On-The-Go<sup>™</sup> Ladder</li> <li>New Matte Black Faucets and Bath Hardware</li> <li>Ability to Use Front Air Conditioner While Driving</li> <li>Updated Radiator Grill</li> </ul>	<ul> <li>Two New Fabric Suites &amp; Ultraleather Color Combinations (Haiku Interior with Tatami Mat Ultraleather &amp; Jewel of the Nile with Rice Paper Ultraleather)</li> <li>Bonded, Dual-Pane Picture Windows</li> <li>Rear Gross Axle Weight Rating Now 21,000 Pounds</li> <li>Tag Gross Axle Weight Rating Now 13,000 Pounds</li> </ul>
<ul> <li>45 PZ Floorplan</li> <li>Generation 9 Paint Schemes</li> <li>Vicinity White and Ambassador</li> </ul>	<ul> <li>Global Gray Floor Tiles</li> <li>Luster Sheen Cabinetry Finish</li> <li>Mobileye® Collision Avoidance System</li> </ul>	<ul> <li>Two Fabric Suites &amp; Ultraleather Color Combinations (Shore Club II with Pro Parfait Ultraleather &amp; Night Fort with Tottori Udon Ultraleather)</li> </ul>

# Premium Paint System



Our eight-step, full-body paint system features premium grade paints sealed with four layers of clear coat with ultraviolet protection. An additional layer of high-performance film protects the front of the coach and select areas.


Images shown are representations of paint layouts only and do not reflect all exterior features or options. Colors shown may slightly differ from colors on actual product.




G10 FROSTED GRANITE




**Generation 10 Paint Schemes** 




G10 RUSTIC CANYON



G10 MOONSTONE




#### G10 WATERFALL




G10 FIRE OPAL

**Generation 11 Paint Schemes** 






50TH ANNIVERSARY



LIGHT



DARK

Images shown are representations of paint layouts only and do not reflect all exterior features or options. Colors shown may slightly differ from colors on actual product.

G11 COPPER CARAMEL



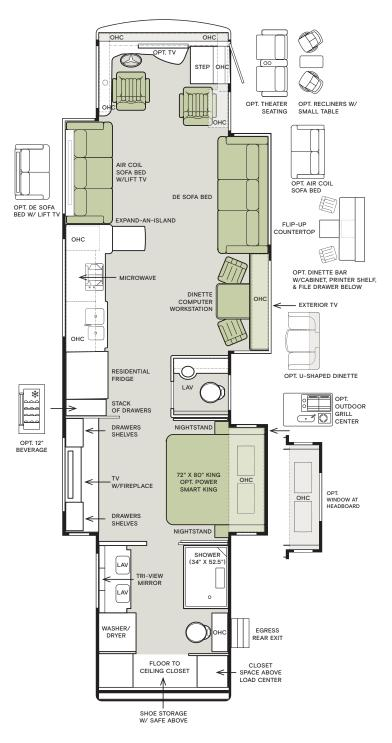


The design of every Zephyr floor plan must meet four essential criteria: Maximum space, Optimal organization, Relaxation plus, and Elegant atmosphere. Tiffin's MORE Plans offer your family the most comfortable layout for life on the road.

If optional furniture combinations are selected, window locations may vary from diagram shown.

All options may not be available in every model. Because of progressive improvements and specifications, standard and optional equipment are subject to change without notice or obligation.

For a complete and up-to-date list of available options and specifications, visit tiffinmotorhomes.com.



## Interior Décor

Make your experience on the road all your own. Express yourself by choosing the interior appointments such as cabinet finishes, flooring, and décor ensembles for every part of your motorhome. In the 2023 Zephyr, you'll be able to travel in style no matter where you go.



With high-performance functionality and ultimate comfort intertwined, Ultrafabrics<sup>®</sup> helps to create uniquely sensorial and colorful surroundings.

#### NO LONGER AVAILABLE

Night Fort II

Shore Club II

Colors of interior decor options shown may vary from colors on actual product.





**ULTRALEATHER®** 



BACKSPLASH



COUNTERTOP



LIVING ROOM



JEWEL OF THE NILE NEW



#### **ULTRALEATHER®**



BACKSPLASH











MASTER SUITE



Gold Heat® heated tile floors are available on all floor plans. Nothing delivers warmth and comfort in a coach like electric radiant floors.

# FLOORING





GEMSTONE

NEW

NEW

# CABINETS



SHADOW



PURE LINEN



GLAZED HONEY NATURAL CHERRY



GLAZED CANYON CHERRY



GLAZED CHERRY





Reflecting over four decades of innovation, Tiffin's exclusive, custom-built PowerGlide Chassis demonstrates our ongoing commitment to delivering a motorhome experience that's precisely engineered for durability, reliability, performance, and control wherever your journey takes you.

#### MULTIPLEX WIRING WITH DIAGNOSTICS

The PowerGlide's multiplexed electrical system, with auto-reset fuses and relays, uses less wiring and increases reliability, efficiency, and flexibility.

#### DYNAMOMETER TESTING

Our dynamometer testing simulates full power road testing, enabling us to better assess engine performance, cooling system function, and instrumentation.

#### POWERGLIDE CHASSIS WARRANTY

The PowerGlide carries a Tiffin-backed limited warranty for three years or 50,000 miles against defects in materials and workmanship.

#### HUCK-BOLTED CONSTRUCTION

Huck Bolts are precision engineered two-piece fasteners. Huck Bolts are vibration resistant and provide direct metal to metal contact when installed.

For all information concerning the PowerGlide limited warranty provided by Tiffin, please refer to the full, written limited warranty set forth on the Tiffin website or held by our authorized dealerships. For a complete and up-to-date list of available options and specifications, visit tiffinmotorhomes.com.

#### Specifications, Features, and Options

KEY: S: Standard Feature   O: Optional Feature; Additional costs may apply   D: Dependent; Availability is dependent on selection of another option   -: N	lot Available
--	---------------

WEIGHTS AND MEASURES	45 FZ
DIMENSIONS	
Overall Length (approx.) 1	45'
Overall Width 1	101"
Overall Height	13' 4"
Minimum Garage Height	14'
Interior Height	83"
Interior Width	96"
Square Footage (approx.) <sup>2</sup>	440
Basement Storage (cubic feet, approx.)	237
Wheel Base <sup>3</sup>	316"
VEIGHT LIMITS	
GAWR-Front (pounds)	20,000
GAWR-Rear (pounds)	21,000
GAWR-Tag Axle (pounds)	13,000
GVWR (pounds)	54,000
Maximum Trailer Weight (pounds) 4	20,000
Hitch Rating (pounds)	20,000
GCWR (pounds)	74,000
CAPACITIES	
Fuel Tank (gallons)	150
DEF Tank (gallons) <sup>5</sup>	15
Fresh Water (gallons)	100
Grey Water (gallons)	100
Black Water (gallons)	55
The approximated coach width and length does not include side-view mirrors and rear ladders	

The approximated coach width and length does not include side-view mirrors and rear ladders.

<sup>2</sup> Square footage was calculated with the slide-outs fully extended.

<sup>3</sup> Measurement is taken from the center of the steer axle to the centerline between the drive and tag axle

<sup>4</sup> Maximum trailer weight is dependent on the loading and towing variables which include the GVWR, GAWR, and GCWR, as well as adequate trailer brakes. <sup>5</sup> Diesel Exhaust Fluid (DEF) is the active component used in Selective Catalytic Reduction (SCR) engines to reduce nitrogen oxide emissions by 90% to meet EPA standards.

#### CHASSIS AND DRIVETRAIN

- PowerGlide® Rear Engine Diesel Chassis
- Two-wheel Drive
- Cummins® X15 605 HP Diesel Engine with 1,950 lb-ft Torque
- 420-Amp Alternator <sup>2</sup> NEW
- Allison® 4000 MH 6-speed Automatic Transmission with Lock-up Torque Converter
- Aluminum Wheels
- Front 365/70R 22.5 XZA Tires
- Rear 315/80R 22.5 Tires

<sup>1</sup> Peak horsepower achieved at 1,800 RPM. Peak torque achieved at 1,150 RPM.

<sup>2</sup> Upgraded from 280-Amp alternator to support the use of the front air conditioner while driving.

3 Two-stage compression brake is no longer available

- · (3) 12-Volt Flooded Lead-Acid Chassis Batteries
- Combination Valid<sup>™</sup> Air Leveling System with Hydraulic Leveling Jacks
- ZF Independent Front Suspension
  - · Reyco® Granning® Air Ride Rear Suspension
- Custom Tuned Koni Shock Absorbers
- · Side-mounted Radiator
- Steerable Tag Axle
- · Front and Rear Disc Brakes
- · Full Air Brake System with
- Automatic Slack Adjusters

- Air Force One Tow Vehicle Brake System • Dual Fuel Fill Capable
  - Tire Pressure Monitoring

• Tag Axle Disc Brakes

Manual Parking Brake

- Adaptive Cruise Control
- Automatic Traction Control
- Collision Mitigation with Forward Warning and Active Braking

Three-stage Compression Brake <sup>3</sup> NEW

· Electronic Stability Control

# ELECTRICAL

- All-Electric Coach <sup>1</sup>
- Spyder Controls Multiplex System
- Featuring App Compatibility • 12.5-Kilowatt Onan® Quiet

Conditioning System

- Diesel Generator
- Powered Generator Slide Tray
- (1) 3,000-Watt and (1) 2,000-Watt NEW Pure Wave Inverter, both with Auto-Gen Start and Interior Remote Control <sup>2</sup> • (3) 15,000-BTU Low Profile Air
- Conditioners with Heat Pumps and Condensation Drains Extraordinaire<sup>™</sup> Air
- 50-Amp Shore Power with Powered Retract Reel • In-motion Satellite Dish <sup>4</sup>
- · Prewiring for Winegard®
- Trav'ler™ Satellite

Aqua-Hot® 600D Heat Exchanger <sup>3</sup>

- Prep for Solar Panels <sup>5</sup>
- · Auxiliary Solar Port
  - Energy Management System • HD Over-the-air Antenna 6
- Park Cable and Ground Satellite Hook-up
- Blu-ray<sup>™</sup> Player

- Wi-Fi Booster UPDATED
  - 12-Volt Breaker Panel

Satellite Receiver

- 12-Volt Disconnect Switch · Rotary Disconnect Switches for House Batteries, Chassis
- Batteries, and Inverter · Ground Fault Circuit Interrupter
- (GFCI) Outlets at Galley, Lavatories, and Sewer Bay
- 110-Volt Exterior Receptacle
- · Surge Guard® Transfer Switch
- · USB Receptacles Throughout Coach

#### ELECTRICAL OPTIONS 45 FZ House Batteries (6) 6-Volt Extended Cycle AGM Batteries S (3) 12-Volt Lithium Batteries 0 Battery Slide-out Tray D Solar Panels (3) 200-Watt Solar Panels with (1) 30-Amp Controller 0 (6) 200-Watt Solar Panels with (2) 30-Amp Controllers 0 Cellular Signal Booster NEW 0

<sup>1</sup> Space heating, water heating, and cooking appliances are electrically powered. All-electric coaches still require diesel for the engine. Energy from shore power or a generator is needed to operate all three roof air conditioners.

- <sup>2</sup> Automatic generator start capabilities controlled through Spyder Controls Multiplex System.
- <sup>3</sup> Aqua-Hot® heat exchanger provides both heated air and water.

<sup>4</sup> High-definition programming is not available on a domed satellite antenna unless you subscribe to DISH Network®.

<sup>6</sup> Includes docking ports for aftermarket solar panels.

6 Requires subscription.

<sup>7</sup> Only available with extended cycle AGM batteries. Not available with lithium batteries.

#### PLUMBING

- Aqua-Hot® 600D Heat Exchanger <sup>1</sup>
- Aqua View Electronic \_\_\_\_\_\_\_ Showermiser™
- Water Filter

- · Gravity Water Fill
- Heated Water and Holding Tank Compartment
- · Centralized Exterior Sewer

- · Exterior Rinse Hose with Shower Head
- Sewer Bay Hand Sanitizer and Paper Towel Holders
- · Fresh Water Hose with
- Power Retract Reel
- · Sewer Hose Storage

- · Low-point Water Drain Lines
- 1 Aqua-Hot® heat exchanger provides both heated air and water.
- Grev Evacuation Ports
- Water Pump Switch Access from Spyder System and Sewer Bay Board
  - SeeLeveL<sup>™</sup> Tank Monitor
  - Bay with Gravity Black and
- Black Holding Tank Flush System

# Specifications Features and Options (Cont'd)

### KEY - S - Standard Feature | O - Ontional Feature: Additional costs may apply | D - Dependent: Availability is dependent on selection of another option | - - Not Available

Specifications, Featu	res, and Options (Cont'd)	KEY: S: Standard Feature   O: 0	Optional Feature; Additional costs may	apply   D : Dependent; Availability is dependent on se	election of another option $ $ - : Not Available
EXTERIOR			DRIVER'S COMPARTMENT		
Full-body Paint with (4) Layers of Clear Coat High Performance Protective I on Front Cap and Select Area (2) Girard® Roof-mounted Po Patio Awnings with Integrated Lighting and Dual Pitch Featu Girard® Powered Door Awning with Integrated LED Lighting Girard® Powered Window Awning Package Girard® Slide-out Toppers <sup>1</sup> Side-swinging Exterior Storage Doors with Gas Shocks Lockable Handles on Compartment Doors Motion-sensor Lights in Cargo	<ul> <li>Pass-through Basement Storage</li> <li>Cargo Door Stainless Steel Rocker Trim</li> <li>Basement Freezer</li> <li>Bonded, Dual-Pane Picture Windows</li> <li>Exterior Patio Light</li> <li>Fog Lights</li> <li>Daytime Running Lights</li> <li>Docking Lights</li> <li>Exterior Ground Effects Lighting</li> <li>Exterior Lighting under Silde-out</li> <li>Chrome Power Heated Side-View</li> <li>Mirrors with Integrated Comerase</li> </ul>	<ul> <li>Fast Charge USB ports within Exterior TV Compartment</li> <li>Manual Exterior TV Compartment Door</li> <li>Deadbolt Front Entrance Lock</li> <li>Lighted Entry Door Grab Handle</li> <li>Automatic Stainless Steel Double Entry Step</li> <li>Keyless Entry System for Front Entrance and Component Doors</li> <li>Exterior Spyder System Control Panel</li> <li>Mud Flaps</li> <li>Custom Rock Guard</li> <li>Concealed Air Horn</li> <li>Striped Slide-out Endwalls</li> <li>Limited Edition 50th Anniversary Deca</li> </ul>	<ul> <li>Ultraleather Power Driver and Passenger Seats</li> <li>Powered Passenger Seat Foo</li> <li>Integrated Seat Belts on Drive and Passenger Seats</li> <li>Lumbar Support on Driver and Passenger Seats</li> <li>Cooled and Heated Driver and Passenger Seats</li> <li>Tilt and Telescoping Steering Wheel with Integrated Control</li> <li>Adjustable Accelerator and Brake Pedals</li> <li>Dual Dash Fans</li> <li>USB Dash Receptacles</li> <li>Storage Drawer in Dash</li> <li>12-Volt Dash Receptacle</li> </ul>	with Integrated Leveling Controls  Cupholders on Driver and Passenger Side Passenger Side Spyder System Control Panel Built-in Driver and Passenger Consoles Passenger Side Phone Charging Station Priver and Passenger Map Lights One-piece Panoramic Windshield Single-motor Intermittent Windshield Wipers Automatic LED Headlights Blind Spot Monitoring System	<ul> <li>Advanced Monitor System <sup>1</sup></li> <li>Side-view Cameras <sup>2</sup></li> <li>360° View Camera</li> <li>In-dash Navigation System</li> <li>Driver's Compartment Overhead Cabinets with Wooden Panel Doors</li> <li>Auxiliary Start Switch</li> <li>Powered Opening Driver Side Window</li> <li>Solid, Non-opening Passenger Side Window</li> <li>Powered Solar and Privacy Windshield Shade</li> <li>Powered Solar and Privacy Shades on Side Windows</li> <li>Solid Surface Step Well with Tile Insee</li> <li>Powered Step Well Cover</li> </ul>
EXTERIOR OPTIONS Slide Trays <sup>2</sup>	(1) Powered Storage Compartment Slide-out Tray	45 FZS	Backlit Dash Switches	<ul> <li>Ceiling Mounted Speakers</li> <li>JBL<sup>®</sup> Sound System</li> </ul>	Storage Compartment Within Entry Steps     Recessed Lighting Within Step Well
<ul><li>(2) Powered Storage Compartment Slide-out Trays</li><li>(0) Powered Storage Compartment Slide-out Trays</li></ul>		0 0	DRIVER'S COMPARTMENT OPTIC Front Overhead TV	INS senger monitor, media center, AM & FM Radio, Satellite Radio (sub	45 FZ O oscription required), and RV GPS.
Outdoor Kitchen with Electric C	Grill, Sink, and Single-burner Induction Cooktop <sup>3</sup>	D	<sup>2</sup> Integrated within side-view mirrors	-	
	oping Ladder <sup>4</sup> NEW	0	DINETTE AND LIVING AREA	OPTIONS	45 FZ
Replaces Topless Toppers. Trays slide out on both sides of motor <sup>1</sup> Option requires at least (1) storage cor All units will ship with a Lippert™ On-T	home. mpartment slide-out tray.	0	DINETTE AND LIVING AREA Driver Side Furniture	OPTIONS Ultraleather Air Coil Sofa Bed with Lift TV 1 Ultraleather DE Sofa Bed with Lift TV 2 Ottoman with Internal Storage 3	45 FZ S O D
<ul> <li>Replaces Topless Toppers.</li> <li>Trays slide out on both sides of motorh</li> <li>Option requires at least (1) storage cori</li> <li>All units will ship with a Lippert<sup>™</sup> On-T</li> <li>INTERIOR</li> <li>Handcrafted Cabinet Fascias a Doors with Concealed Hinges</li> </ul>	home. mpartment slide-out tray. Ihe-Go™ Prepped Receiver installed. and * 10° Spyder System Main Monitor and Additional Conveniently Located Control Panels	0 • Smoke Detector • Fire Extinguisher • Powered Solar and Privacy Shades		Ultraleather Air Coil Sofa Bed with Lift TV <sup>1</sup> Ultraleather DE Sofa Bed with Lift TV <sup>2</sup>	S 0
INTERIOR • Handcrafted Cabinet Fascias a Doors with Concealed Hinges • (2) Flat-panel Televisions <sup>1</sup> • Quartz Countertops • Tile Slide-out Floors NEW • Handcrafted Slide-out Fascia • Soft Touch Vinyl Ceiling	home. mpartment slide-out tray. The-Go <sup>™</sup> Prepped Receiver installed. and and and and and bit 10° Spyder System Main Monitor and Additional Conveniently Located Control Panels bit Stacked Washer and Dryer bit Bathroom Egress Door	<ul> <li>Smoke Detector</li> <li>Fire Extinguisher</li> <li>Powered Solar and Privacy Shades</li> <li>Soft-closing Drawer Slides</li> <li>Powered Roof Vents</li> <li>Central Vacuum System with VacPan® Automatic Dustpan</li> </ul>	Driver Side Furniture	Ultraleather Air Coil Sofa Bed with Lift TV <sup>1</sup> Ultraleather DE Sofa Bed with Lift TV <sup>2</sup> Ottoman with Internal Storage <sup>3</sup> Dinette Computer Workstation <sup>4</sup> UPDATED Dinette Bar	S O D S O
Replaces Topless Toppers.     Trays slide out on both sides of motorh     Option requires at least (1) storage cor     All units will ship with a Lippert <sup>104</sup> On-T  INTERIOR     Handcrafted Cabinet Fascias a     Doors with Concealed Hinges     (2) Flat-panel Televisions 1     Quartz Countertops     Tile Slide-out Floors NEW     Handcrafted Slide-out Fascia	home. mpartment slide-out tray. The-Go™ Prepped Receiver installed. and • 10° Spyder System Main Monitor and Additional Conveniently Located Control Panels • Stacked Washer and Dryer • Bathroom Egress Door • Gold Heat® Dual Zones Heated Tile Floor	<ul> <li>Smoke Detector</li> <li>Fire Extinguisher</li> <li>Powered Solar and Privacy Shades</li> <li>Soft-closing Drawer Slides</li> <li>Powered Roof Vents</li> <li>Central Vacuum System with</li> </ul>	Driver Side Furniture Passenger Side Dinette Passenger Side Furniture <sup>1</sup> Piece of furniture sleeps two comf <sup>2</sup> Piece of furniture sleeps one comf <sup>3</sup> Standard unless theater seating op	Ultraleather Air Coil Sofa Bed with Lift TV <sup>1</sup> Ultraleather DE Sofa Bed with Lift TV <sup>2</sup> Ottoman with Internal Storage <sup>3</sup> Dinette Computer Workstation <sup>4</sup> UPDATED Dinette Bar Ultraleather U-shaped Dinette Ultraleather U-shaped Dinette Ultraleather DE Sofa Bed <sup>2</sup> Ultraleather Air Coil Sofa Bed <sup>1</sup> (2) Ultraleather Recliners Theater Seating ortably.	S O D S O O S O O O O
Replaces Topless Toppers.         * Trays slide out on both sides of motorf         Option requires at least (1) storage con         All units will ship with a Lippert™ On-T         NTERIOR         • Handcrafted Cabinet Fascias a Doors with Concealed Hinges         • (2) Flat-panel Televisions <sup>1</sup> • Quartz Countertops         • Tile Slide-out Floors NEW         • Handcrafted Slide-out Fascia         • Soft Touch Vinyl Ceiling         • LED Lighting         NTERIOR OPTIONS         Treated Fabric Suites <sup>2</sup>	home. mpartment slide-out tray. The-Go <sup>™</sup> Prepped Receiver installed. and and and and Additional Conveniently Located Control Panels Stacked Washer and Dryer Bathroom Egress Door Gold Heat® Dual Zones Heated Tile Floor Carbon Monoxide Detector LPG Leak Detector Haiku	<ul> <li>Smoke Detector</li> <li>Fire Extinguisher</li> <li>Powered Solar and Privacy Shades</li> <li>Soft-closing Drawer Slides</li> <li>Powered Roof Vents</li> <li>Central Vacuum System with VacPan@ Automatic Dustpan</li> <li>Interior Grab Handle at Entry Door</li> </ul>	Driver Side Furniture Passenger Side Dinette Passenger Side Furniture  Passenger Side Furniture  Passenger Side Furniture Side Standard unless theater seating of The printer bump-out was removed	Ultraleather Air Coil Sofa Bed with Lift TV <sup>1</sup> Ultraleather DE Sofa Bed with Lift TV <sup>2</sup> Ottoman with Internal Storage <sup>3</sup> Dinette Computer Workstation <sup>4</sup> UPDATED Dinette Bar Ultraleather U-shaped Dinette Ultraleather DE Sofa Bed <sup>2</sup> Ultraleather Air Coil Sofa Bed <sup>1</sup> (2) Ultraleather Recliners Theater Seating ortably. ortably.	S O D S O O S O O O O
<ul> <li>Replaces Topless Toppers.</li> <li>Trays slide out on both sides of motorh Option requires at least (1) storage cor All units will ship with a Lippert™ On-T INTERIOR</li> <li>Handcrafted Cabinet Fascias a Doors with Concealed Hinges</li> <li>(2) Flat-panel Televisions 1</li> <li>Quartz Countertops</li> <li>Tile Slide-out Floors NEW</li> <li>Handcrafted Slide-out Fascia</li> <li>Soft Touch Vinyl Ceiling</li> <li>LED Lighting</li> <li>INTERIOR OPTIONS</li> </ul>	home. mpartment slide-out tray. The-Go™ Prepped Receiver installed. and and and and and and Additional Conveniently Located Control Panels Stacked Washer and Dryer Bathroom Egress Door Gold Heat® Dual Zones Heated Tile Floor Carbon Monoxide Detector Carbon Monoxide Detector LPG Leak Detector Haiku MEW Rice Paper <sup>3</sup> NEW	<ul> <li>Smoke Detector</li> <li>Fire Extinguisher</li> <li>Powered Solar and Privacy Shades</li> <li>Soft-closing Drawer Slides</li> <li>Powered Roof Vents</li> <li>Central Vacuum System with VacPan® Automatic Dustpan</li> <li>Interior Grab Handle at Entry Door</li> </ul> 45 FZ <ul> <li>O</li> <li>O</li> <li>D</li> </ul>	Driver Side Furniture Passenger Side Dinette Passenger Side Furniture  Passenger Side Furniture  Passenger Side Furniture Side Standard unless theater seating of The printer bump-out was removed	Ultraleather Air Coil Sofa Bed with Lift TV <sup>1</sup> Ultraleather DE Sofa Bed with Lift TV <sup>2</sup> Ottoman with Internal Storage <sup>3</sup> Dinette Computer Workstation <sup>4</sup> UPDATED Dinette Bar Ultraleather U-shaped Dinette Ultraleather DE Sofa Bed <sup>2</sup> Ultraleather Air Coil Sofa Bed <sup>1</sup> (2) Ultraleather Recliners Theater Seating ortably. ortably.	S O D S O O S O O O O

<sup>1</sup> Located in living area and bedroom.
 <sup>2</sup> Shore Club II and Night Fort II are no longer available.
 <sup>3</sup> Must be paired with Jewel of the Nile Fabric Suite.

<sup>4</sup> Must be paired with Haiku Fabric Suite.

<sup>5</sup> Vicinity White and Ambassador Global Gray are no longer available.

# Specifications, Features, and Options (Cont'd)

KEY: S : Standard Feature	I	O : Optional Feature; Additional costs may apply	Ι	D : Dependent; Availability is dependent on selection of another option	L	- : Not Available
---------------------------	---	--	---	---	---	-------------------

KITCHEN		
<ul> <li>22-Cubic Foot Stainless Steel Residential Refrigerator with Fr Doors and Bottom Freezer <sup>1</sup></li> <li>Decorative Wooden Refrigerato:</li> <li>Stainless Steel Convection Microwave with Exterior Venting</li> <li>Wolf<sup>®</sup> Induction Cooktop</li> <li>KITCHEN OPTIONS</li> <li>12" Beverage Center</li> <li><sup>1</sup> Refrigerator volume is approximated.</li> <li>BEDROOM</li> <li>Overhead Cabinets</li> <li>Under Bed Storage</li> <li>Bedside Windows</li> <li>Bed Comforter with Throw Pillo</li> <li>Strategically Placed, Handcrafted Privacy Door</li> </ul>	and Pull-down Sprayer • Built-in Soap Dispenser • InSinkErator® Instant Hot Water Faucet • Drawer-style Dishwasher • LED Reading Lights • Nightstand with Quartz Tops • Mounted Flat-panel TV	<ul> <li>Galley Overhead Cabinets with Pull-out Drawers</li> <li>Panoramic Galley Window</li> <li>Expand-An-Island</li> <li>LED Countertop Lighting</li> <li>Quartz Backsplash</li> <li>Quartz Galley Countertop, Sink, and Cooktop Cover</li> </ul> 45 FZ 0 • Floor-to-ceiling Closet Space <ul> <li>Safe</li> <li>Fireplace</li> </ul>
BEDROOM OPTIONS	wood Centry King	45 FZ
Mattress	Memory Foam King Mattress (72" x 80")	40 FZ
	Power Smart King Bed (72" x 80")	0
Bed Slide	Mounted Headboard	s
200 0.00		
	Window at head of Bed	0
Houses Blu-ray <sup>™</sup> player, satellite receive	r, and cable TV hook-up	
BATHROOM		
• (1) Bathroom and (1) Half-bath	• Teak Folding Shower Seat	and (1) Macerator Toilet
<ul> <li>(2) Porcelain Master Bathroom</li> </ul>		<ul> <li>Towel and Toilet Paper Holders</li> </ul>
<ul> <li>Quartz Lavatory Top</li> </ul>	Hand-held Shower Wand • Shower Skylight	<ul> <li>Medicine Cabinet with Tri- view Vanity Mirror</li> </ul>
<ul> <li>Solid Surface Shower Walls with Inlaid Tile and Residential</li> </ul>	<ul> <li>Shower Skylight</li> <li>Shower LED Light with Sliding Cover</li> </ul>	<ul> <li>Roof Vent Fan</li> </ul>
Glass Door (34" x 52.5")	<ul> <li>Shower LED Light with Sliding Cover</li> <li>(1) Electric Gravity Flush Toilet</li> </ul>	<ul> <li>Roof vent Fan</li> <li>Base Cabinet</li> </ul>

0

Pure Linen Master Bath Cabinets<sup>2</sup>

<sup>1</sup> All half-baths contain a toilet and a quartz countertop with a single porcelain sink.

<sup>2</sup> Replaces the chosen cabinetry stain used throughout the coach with Pure Linen for the master bathroom.

1

 $\cap$ 

YEAR COACH ROADSIDE SERVICE

10 YEARS OR 50,000 MILES

# 5

YEARS OR 50,000 MILES

YEAR OR 12,000 MILES LIMITED WARRANTY

> FOR PARTS & SERVICE CALL 256.356.0261 OR VISIT TIFFINMOTORHOMES.COM 105 2ND ST NW RED BAY, AL 35582 f 🗃



FOR PARTS & SERVICE CALL 256.356.0261 OR VISIT TIFFINMOTORHOMES.COM | 105 2ND ST NW RED BAY, AL 35582 f 🖬

©2022 Tiffin Motorhomes, Inc. Allegro<sup>®</sup>, Allegro Breeze<sup>®</sup>, Allegro RED<sup>®</sup>, Phaeton<sup>®</sup>, Allegro Bus<sup>®</sup>, Zephyr<sup>®</sup>, Wayfarer<sup>®</sup>, Roughing It Smoothly<sup>®</sup>, Open Road<sup>®</sup>, PowerGlide<sup>®</sup>, and Cahaba<sup>®</sup> are registered trademarks of Tiffin Motorhomes, Inc. All rights reserved. For all information concerning the limited warranty provided by Tiffin, please refer to the full written limited warranty set forth on the Tiffin website or held by our authorized dealerships. Please note, some interior furnishings not included. Revised: 2/22/23